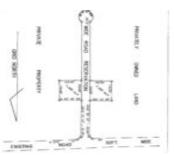
ATLANTIC DRIVE NEW PROVIDENCE/PARADISE ISLAND

https://wateredgebahamas.com



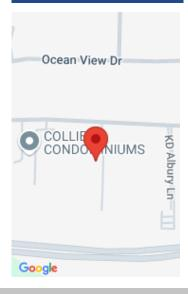






At nearly 11,400 square feet and just off Atlantic Drive in Westridge, this spacious multi-family lot is in a terrific location. Enjoy living near beaches, grocery stores, the shopping and dining of Cable Beach, as well as getting to Lynden Pindling International Airport in mere minutes is a fantastic combination. Priced to sell, this property [...]

- 0 beds
- 0 baths
- Lots/Acreage
- Lots/Acreage
- For Sale Only
- 0 sq ft





Call us now

Phone: 242.424.4448

Email: info@wateredgebahamas.com

Address: Nassau, Bahamas



Basics

Location: Westridge Island: New Providence/Paradise Island

Lot Number: 3 **Construction:** None

Category: Lots/Acreage Type: Lots/Acreage

Status: For Sale Only **Bedrooms: 0** beds

Lot size: 11385 sq ft

Property Features

Amenities: None Style: Multi-Family Lot

Exterior Finish: None Sewer: None Water: City Roof: Other

Foundation: No Air conditioning (Condo): None

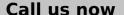
Assessment Includes (Condo): No Fee Parking Type: Open

Miscellaneous

Site Influences: Easy Access, Shopping Nearby, Treed Lot, Recreation Nearby, No Thru

Road, Underground Services





Phone: 242.424.4448

Email: info@wateredgebahamas.com

Address: Nassau, Bahamas

